

EW675UT DLP® Projector

Ultra Short Widescreen

Projection



Widescreen 60" image from just 39cm away



Widescreen presentations and HD entertainment



Shadow-free images on projection surfaces



Future proof design - 3D Ready



Bright images, vivid colours - 3200 ANSI Lumens



Crystal clear images - HDMI connectivity, Native WXGA



Crestron RoomView® - RJ45 control and monitoring



Secure cable management



Impressive sound quality - integrated 10W speaker



Environmentally friendly design <0.5W standby mode











Presentation for the 21st Century Widescreen 3D-Ready EW675UT Ultra Short Throw Projector

Present without distractions using the widescreen EW675UT ultra-short throw projector. The specially designed lens produces huge images from an extremely short distance allowing you to stand closer to the screen, preventing shadows and screen glare.

Ideal for almost any room in educational and corporate environments, the EW675UT makes the most of the available space for installations using screens and interactive whiteboards.

Captivate your audience, increase their learning potential and help improve results with lessons in incredible 2D or 3D.

Using the specially designed wall mount* and clever cable management system the EW675UT is simple to install. Once in place the many security features ensure the projector is safe and secure.

Designed with the user in mind, the EW675UT with 3200 ANSI Lumens of brightness, incorporates extensive connectivity, powerful 10W stereo speakers and Crestron RoomView® control to maintain and monitor the projector over the network. The environmentally friendly EW675UT has energy saving features including <0.5W standby mode and auto power off saving you both time and money. Our unique Optoma Colour guarantee ensures hassle-free, long-lasting projection.

ULTRA SHORT THROW BENEFITS

PROBLEMS	SOLUTIONS		
LOCATION	ULTRA SHORT THROW (UST)		
Shadows from the presenter or the audience appear on the screen.	Position projector closer to the screen to eliminate shadows and		
Light projecting directly into the eyes of anyone stood close to the	stop light from shining in the presenter's eyes. UST projectors save		
screen surface.	space and enable very large projection displays even in the smallest		
Projector positioned nearly 2m away to achieve a large screen size.	of rooms.		
SECURITY	PEACE OF MIND		
Lack of security features means projectors are vulnerable to	Fully featured UST projectors are fitted with a security bar,		
vandalism and theft.	Kensington™ lock and password protection.		
	Cables are fully protected inside a concealed area within the projector		
	to ensure a neat, tamper proof installation.		
OLD TECHNOLOGY	LATEST TECHNOLOGY		
2D projection fails to deliver the information needed to ensure	Excite and engage your audience with the latest 3D projection.		
it makes a real impact.	Tried and tested 3D technology proven to improve results. 3D		
	projection is vital to creating the best classroom or meeting		
	room environment.		

ULTRA SHORT THROW LENS

Position the EW675UT even closer to the wall so that the light beam doesn't shine into your eyes. Project an impressive 60" diagonal image from just 39cm from the screen. Stand alone or wall mounted the EW675UT eliminates shadows on the screen and allows you to present with ease.





PERFECT FOR TEACHING

Maximise space in the classroom for teachers and students. The teacher can stand close to the interactive whiteboard without having the intense light from the projector shining directly into their eyes.



FUTURE PROOF TECHNOLOGY FOR THE CLASSROOM

Engage and inspire your students with 3D lessons in Biology, Maths, Geography and many more.





DETAILED PROJECTION

Easy to read text and graphs thanks to the incredibly high native contrast ratios.



ENERGY EFFICIENT = ENVIRONMENTALLY FRIENDLY = SAVE MONEY

Running costs are reduced thanks to reduced power consumption and standby mode <0.5W. When the projector is no longer required it will automatically turn off, saving energy and prolonging the life of the lamp.

SECURE

Kensington Lock, security bar and password protection help secure your projector and act as a theft deterrent.

Customised start-up screen helps identify who the projector belongs to.

Keypad lock prevents unauthorised adjustments and ensures the projector can only be controlled via the remote control or network.



Project stunning, vibrant and accurate colour images that won't decay overtime thanks to BrilliantColor™ and DLP® technology.



EASY TO CONTROL AND MONITOR

Crestron RoomView® software provides a custom configurable interface to monitor, manage and control every projector in every room remotely from any computer.



DISCOVER THE ADVANTAGES OF 3D PROJECTION



EDUCATION

Bring the classroom to life. Engage and inspire your students with lessons taught in 3D. Increase your students interest and help them to explore the world, travel through space, see inside the body and bring new ideas to life.



OFFICE

Grab your colleagues or customers attention by delivering a winning presentation. Modelling costs are eliminated as the product can be brought to life in a virtual projected 3D world.



DISPLAY

Wow audiences in museums, galleries and shops to give them a 3D experience they really will remember.



HOW DOES 3D WORK?

Using the inherent speed of DLP® technology, Optoma 3D-Ready projectors can output video and images at an astonishing rate of 120Hz, allowing you to show full screen, full colour, stereoscopic 3D.

The 3D effect is generated by splitting this signal into two standard video streams, one for each eye. Using DLP® Link™ technology, the 3D glasses synchronise with the image on screen to filter each stream to the correct eye. Your brain then combines the two streams to make them jump into life.



WHAT YOU NEED

- 1. Optoma EW675UT
- 2. Optoma DLP®-Link™ Glasses
- 3. Quad-buffered graphics card (installed in a PC) and 3D educational software

For more information please visit www.optoma.eu/3deducation.aspx



THE DIFFERENCE IS WIDESCREEN

The EW6675UT is the perfect companion for widescreen laptops. Your presentations will appear as sharp and detailed as they do on your widescreen laptop in WXGA (1280 x 800). WXGA resolution gives 30% more pixels than XGA.





XGA

WXGA

CARING FOR THE ENVIRONMENT

The EW675UT incorporates energy saving features to conserve power and extend the lamp life:



To achieve the maximum 3000hrs lamp life time the projector should be operating in ECO mode and the shut down timer enabled to automatically switch off the projector if it is accidentally left on when no longer required.



Optoma's low energy standby mode significantly reduces power consumption, enabling environmentally friendly power management and lower cost of ownership. It takes less than 10 seconds for the projector to power up and shutdown, saving both time and energy.



We know that improving our products is the best way to reduce our impact on the environment. That's why at Optoma, we design our products to have a long usable life, use fewer materials, ship with the minimum packaging and be free of all possible toxic substances. Naturally, energy efficiency and being recyclable are built in at the design stage. With each new product, we strive towards minimising our environmental impact. For full details of Optoma Project Green please visit our website.

BRIGHT, DETAILED & COLOURFUL PROJECTION

Grab your audience' attention with bright, vivid projected images thanks to the BrilliantColor™ technology incorporated within the EW675UT.

Once you've purchased an Optoma DLP® projector, we guarantee that the colours compared to other leading technologies will not fade for a minimum of 5 years.

Preset display modes allow you to achieve a perfect image on a variety of surfaces including screens and interactive whiteboards.

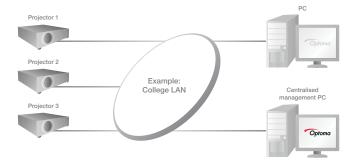




CRESTRON ROOMVIEW® - NETWORK CONTROL

RoomView® software provides a custom configurable interface to power on/off, monitor, manage and control up to 250 projectors at the same time from any computer.

- Schedule the projectors to power up/down saving time, money and extending the life of the lamp.
- Control and alter the projector settings using a simple web browser page including menu control.
- Send alerts for warning messages.
- Reduce maintenance time by automatically receiving emails for lamp replacements.





RS232 CONTROL

The extensive RS232 command set makes it simple and easy to control the EW675UT with any control system.

AMX Compatibility - Dynamic Discovery

Protocol is incorporated into the EW675UT. This feature allows for easy installation with AMX control systems.



CLEAR, FOCUSED IMAGES

Lessons in the classroom and presentations in the boardroom demand sharp, flawless images. DarkChip3™ technology from Texas Instruments produces a stunning 3000:1 contrast ratio for pin sharp graphics and crystal clear text. Crisper whites, ultra-rich blacks makes images come alive and text easier to read.

We are so confident that the EW675UT image colour quality will remain as good as the day you bought it that Optoma will guarantee it for five years.

CONNECT WITH EASE

The EW675UT easily connects to multiple devices such as computers, laptops, DVD players and games consoles.



TRUE HDMI

Project crystal clear images using HDMI v1.3 input. Hassle-free projection from a widescreen computer/HD source with a single HDMI cable – no need for separate audio cables.

EASY LAMP REPLACEMENT

Direct and easy access to the lamp whist the projector is in situ.

AUDIO POWER

Use a microphone and the powerful built-in 10W speakers to capture your audience attention from anywhere within your classroom or meeting room.

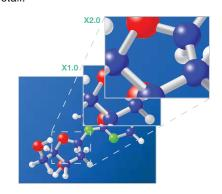
Two audio inputs from individual computer and video devices enable the EW675UT to function as an audio switcher and volume controller. The need for complicated and costly additional audio hardware and cabling is eliminated.

When the projector is in standby mode, external speakers can still be used by connection to the audio out connector. [only compatible with stereo mini-jack]



ENLARGE YOUR IMAGES

Use the digital zoom feature to explain the projected image in more detail.



PERFECT PROJECTION

Quickly adjust misaligned images with vertical keystone correction.




INSTALLATION

Integrated cable management design ensures security and protection. Fitted with the customised OPCUWM900 wall mount the cables are concealed to ensure a neat, tamper proof installation.



PROJECTION TILTING

For tabletop use as well as wall and floor projection.



EW675UT SPECIFICATIONS

Native Resolution	WXGA 1280 x 800				
Display Technology	Single 0.65" WXGA DC3 DMD chip DLP® Technology				
Diopidy foothlology	by Texas Instruments				
Brightness - BRIGHT mode ¹					
	3200 ANSI Lumens				
Contrast	3000:1				
Noise Level	30dB (ECO mode)				
Lamp Life ²	3000 (ECO mode)				
Projections Lens	F Number 2.71				
1 10,000.01.0 201.0	Focus Length 4.415mm				
	Focus / Zoom Type Manual Focus / 2.0x Digital Zoom				
	Image Width)				
Projection Distance	0.4 - 0.65m				
Image Size	1.54 - 2.54m (60.60" - 100.03") Diagonal 16:10				
Offset	125% ±5%				
Weight / Dimensions (W x D x H)	7.6 kg / 426.5 x 407 x 210mm (inc feet)				
Remote Control					
INPUTS	Full function remote with direct source selecting				
INPUTS	HDMI (HDCP) - audio supported				
	2 x 15 Pin D-Sub VGA				
	S-Video 4 Pin Mini Din				
	Composite RCA				
	3.5mm Audio Mini Jack - Audio computer input				
	2 x Stereo RCA - Audio video input				
	USB (remote mouse)				
	Microphone				
CONTROL	RS232 - 3 Pin Mini DIN				
	RJ45				
	[Operation during standby mode - ECO standby must				
OUTDUT	be set to off]				
OUTPUT	3.5mm Audio Mini Jack				
	15 Pin D-Sub VGA				
	[Supported through VGA 1 only. Operation during standby				
	mode - ECO standby must be set to off]				
	+12v Trigger				
Audio	10W Speaker				
	16:10 Native, 16:9/4:3 Compatible				
Aspect Ratio					
Keystone Correction	± 40° Vertical				
On Screen Display	19 Languages: English, German, French, Italian, Spanish,				
	Portuguese, Polish, Dutch, Russian, Finnish, Swedish,				
	Greek, Norwegian/Danish, Hungarian, Czech, Turkish,				
	Farsi, Arabic & Romanian				
Compatible Resolutions	UXGA, SXGA, WXGA, HD, XGA, SVGA				
	PAL SECAM 576i/p, NTSC 480i/p, HD 720p/1080i/1080p				
Video Compatibility	PAL SEGAIN 3701/p, N130 4001/p, ND 720p/10001/1000p				
Uniformity	85%				
Displayable Colours	1.07 Billion				
Horizontal Scan Rate	15 - 91kHz				
Vertical Scan Rate	24 - 85Hz (120Hz for 3D)				
Power Supply	100 - 240V, 50 - 60Hz				
Power Consumption	365W BRIGHT mode < 0.5W Standby mode				
rower consumption					
0 0	325W ECO mode < 0.5W Standby mode				
Operating Conditions	Operating: 5 - 40°C, 85% Humidity (Max), 3000m Altitude (Max)				
Security	Security Bar, Kensington™ Lock Port, Password Protection				
Standard Accessories	Lens Cover, AC Power Cord, VGA Cable, Full Function				
	Remote, Batteries x 2, Quick Start Guide, CD User				
	Manual, Warranty Card, WEEE Card				
DoUC	Compliant				
RoHS	Compliant				
Lamp Warranty	1 year or 2000 hours - whichever comes sooner				
Warranty	Warranty may vary by country. Please see				
	www.optomaeurope.com or ask your local supplier for details				
Colour Guarantee ³	5 Years				
3D Support	120Hz frame sequential 3D for resolutions up to 720p.				
on outpoin					
2D Viewing	60Hz field sequential 3D for resolutions up to 480i				
3D Viewing	Requires Optoma DLP® Link™ active shutter glasses				
	- sold separately				
3D Compatibility	The 3D features of Optoma projectors can only be used				
• •	with compatible 3D content. Typical applications include				
	use with 3D educational or 3D design and modelling				
	systems. Support for 3D TV broadcast systems, (SKY in the				
	UK), Blu-ray 3D™ and 3D games from the Sony® PS3				
	or Microsoft® Xbox 360 will require the Optoma 3D-XL				
	that is available separately. See website for updates.				

triat is available separately. See website for apaates.					
Optoma Accessories					
Projector Wall Mount - Part number: OPCUWM900					
20106	Wall mount for the EW675UT				
F-18	Telescopic mount with height adjustment plate for versatile installation.				
-	Maximum projector image of 100" diagonal with the EW675UT.				
Lamp - Part number: SP.8JA01GC01					
	Optoma genuine lamp modules are designed and tested to work specifically with your Optoma projector to ensure quality, good performance and longevity.				

EASY TO USE REMOTE CONTROL

EW675UT Remote Control


- 1 Power
- 2 Remote Mouse
- 3 Page Up/Down control
- 4 Enter/Help
- 5 Vertical Keystone Adjustment
- 6 Volume Control
- 7 Brightness Adjustment
- 8 3D Control
- 9 Direct Input Source Selection
- 10 Freeze Control
- 11 AV Mute

EW675UT Connections

- 12 +12v Trigger
- 13 Audio In (VGA 1 & 2)
- 14 RS232
- 15 Composite Video
- 16 S-Video
- 17 VGA 1- Scart & Component
- 18 VGA Out
- 19 HDMI (audio supported)
- 20 USB (Remote Mouse)
- **21** RJ45
- 22 Audio Out
- 23 Microphone
- 24 Audio In (S-Video & Composite)
- 25 VGA 2- Component



Exceptional Connectivity / Multiple Terminals



Projection Distance 0.4 - 0.65m WXGA (16:10 Aspect Ratio)							
Distance from screen to projector (m)	Projection Distance from mirror (m)	Horizontal Image Size (m)	Vertical Image Size (m)	Diagonal Im- age Size (m)	Diagonal Image Size (inch)	Image Offset (m)	
0.05	0.395	1.31	0.82	1.54	60.60	0.20	
0.15	0.490	1.62	1.01	1.91	75.18	0.25	
0.18	0.522	1.73	1.08	2.03	80.09	0.27	
0.25	0.587	1.94	1.21	2.29	90.06	0.30	
0.31	0.652	2.15	1.35	2.54	100.03	0.34	

For guide purposes only

EW675UT is capable of 16:9/4:3 aspect ratio projection. When projecting a 16:9/4:3 image the image sizes, screen height and offset information will differ from the above.

Optoma Europe Ltd.

42 Caxton Way, Watford Business Park, Watford, Hertfordshire, UK. WD18 8QZ

www.optoma.eu

